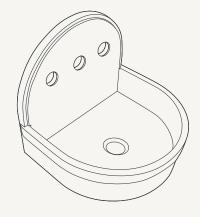
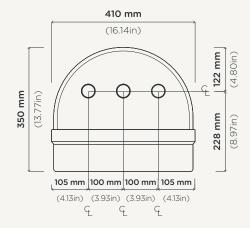
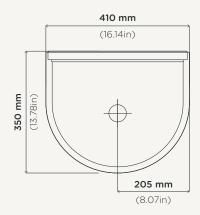
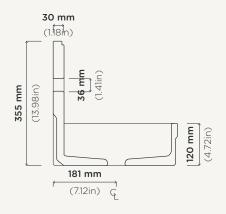
## nood co.





Elevation View





Plan View

Section View

## Betty

Material Ultra High Performance Concrete (UHPC)

**Weight** 12kg (26.5lbs)

**Dimensions** L410mm x W350mm x H350mm

(L16.14in x W13.78in x H13.77in)

**Bowl Capacity** 13L (3.43gal)

**Waste** 32mm (1.25in) or 40mm (1.50in) Standard

Non-Overflow Waste Only (Not Supplied by Nood Co)

Warranty Refer to Warranty for specific information

Install Guide installnood.co

Options Surface Mount / Wall Mount

Wall Mount bracket after tiling - basin back has a recess to

cater for bracket

For accurate colour matching, we recommend using our sample kits or visiting an authorised reseller. Natural variations and characteristics, such as patina and pinholes, are to be expected in concrete and do not constitute as defects. As this product is handmade, sizing is subject to slight variation.

## View Online